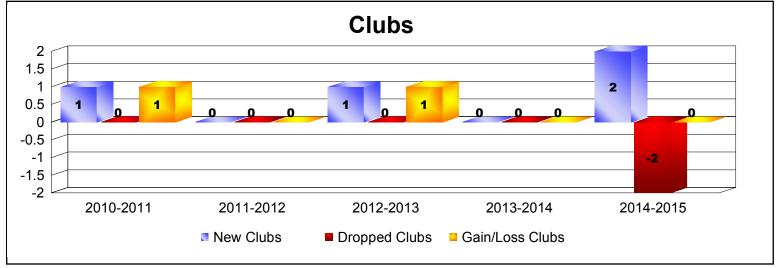
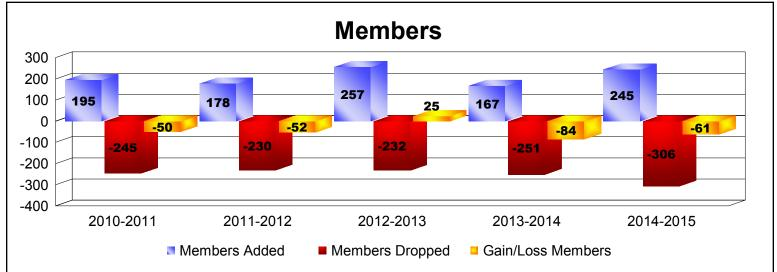
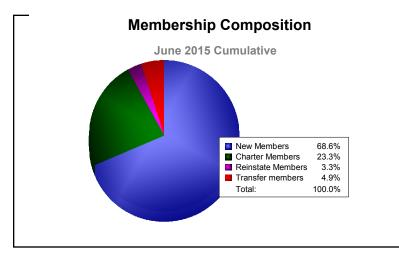
District 17 A

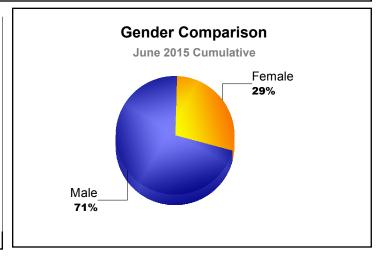
As of June 2015 Cumulative

Year	New Clubs	Dropped Clubs	Gain/ Loss Clubs	New Members	Charter Members	Reinstate Members	Transfer Members	Total Member Added	Total Members Dropped	Gain/ Loss Members
2010-2011	1	0	1	150	23	4	18	195	-245	-50
2011-2012	0	0	0	159	0	8	11	178	-230	-52
2012-2013	1	0	1	197	25	14	21	257	-232	25
2013-2014	0	0	0	161	2	2	2	167	-251	-84
2014-2015	2	-2	0	168	57	8	12	245	-306	-61
Average	1	0	0	167	21	7	13	208	-253	-44









MBR0065 Page 1 of 1 7/23/2015 9:11:22AM